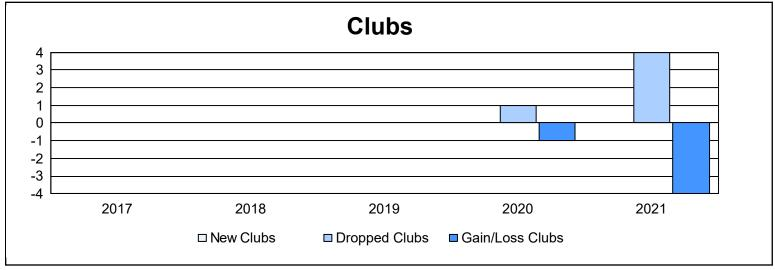
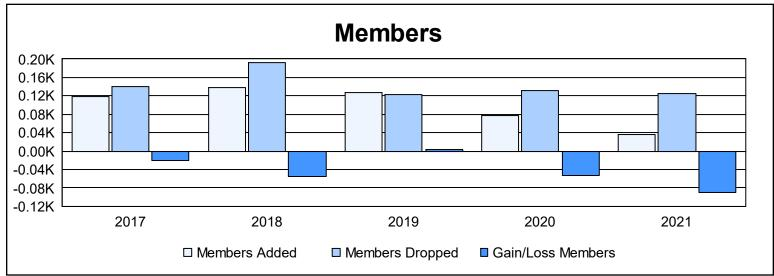
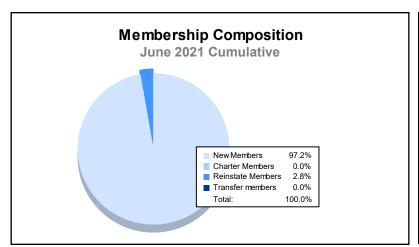
District 104 C

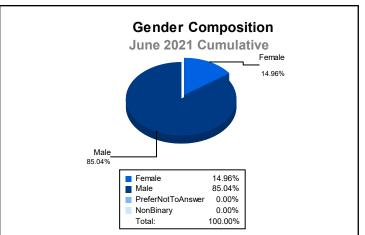
As of June 2021 Cumulative

Year	New Clubs	Dropped Clubs	Gain/ Loss Clubs	New Members	Charter Members	Reinstate Members	Transfer Members	Total Member Added	Total Members Dropped	Gain/ Loss Members
2016-2017	0	0	0	111	0	5	3	119	140	-21
2017-2018	0	0	0	110	0	8	19	137	192	-55
2018-2019	0	0	0	106	2	3	16	127	123	4
2019-2020	0	1	-1	60	0	2	16	78	131	-53
2020-2021	0	4	-4	35	0	1	0	36	125	-89
Average	0	1	-1	84	0	4	11	99	142	-43









MBR0065 Page 2 of 2 5/10/2022 2:55:35AM